

BUILDING TRUST

SikaSeal-632 Fire Putty+

DECLARATION OF PERFORMANCE No. 30816702

1	UNIQUE IDENTIFICATION CODE OF THE PRODUCT- TYPE:	30816702
2	INTENDED USE/S	EAD 350454-00-1104:2017 Fire Stopping and Sealing Product: Penetration Seals
3	MANUFACTURER:	Sika Services AG Tüffenwies 16-22 8064 Zürich
4	AUTHORISED REPRESENTATIVE:	
5	SYSTEM/S OF AVCP:	System 1
6b	EUROPEAN ASSESSMENT DOCUMENT:	EAD 350454-00-1104:2017
	European Technical Assessment:	ETA-21/1029 of 2021/11/25
	Technical Assessment Body:	ETA-DANMARK A/S
	Notified body/ies:	2531

7 DECLARED PERFORMANCE/S

Essential Characteristics	Performance	AVCP	Harmonised Technical Specification
Reaction to fire	NPD	System 1	
Resistance to fire	Annex A	System 1	
Air permeability	Annex B	System 1	
Water permeability	NPD	System 1	
Content, emission and/or release of dangerous substances	NPD	System 1	
Mechanical resistance and stability	NPD	System 1	EAD 350454-
Resistance to impact/movement	NPD	System 1	00-1104:2017
Adhesion	NPD	System 1	
Durability	Z ₂	System 1	
Airborne sound insulation at 25 mm depth	Rw (C;Ctr)= 67 (-2;-7) dB*	System 1	
Thermal properties	NPD	System 1	
Water vapour permeability	NPD	System 1	

*Applicable only for SikaSeal-632 Fire Putty+ Pads in socket boxes

Declaration of Performance SikaSeal-632 Fire Putty+ 30816702 2021.12 , ver. 1 1549 Template for translation. Only for internal use

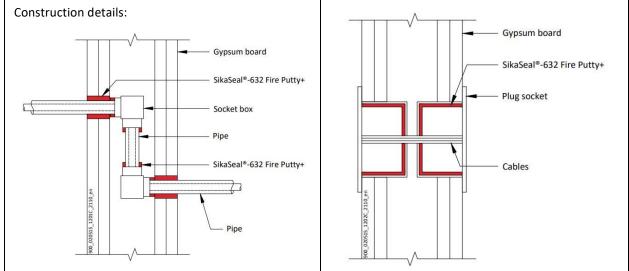


ANNEX A – RESISTANCE TO FIRE CLASSIFICATION – SIKASEAL-632 FIRE PUTTY+

A.1 Flexible wall constructions with wall thickness of minimum 100 mm

A.1.1 Pipe and cable penetration seals with 4 mm thick SikaSeal-632 Fire Putty+ in socket box

Penetration Seal: Socket boxes with 15 mm long SikaSeal-632 Fire Putty+ wrapped around the pipe protrusion from the socket box. Min. 30 mm between cable penetrations.



A.1.1.1 Double side penetration seal with pipes in socket boxes

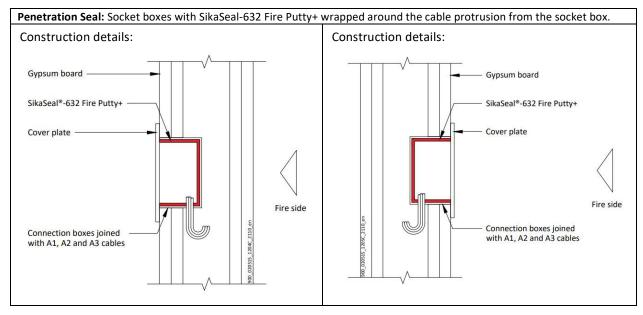
Services	Socket box	SikaSeal-632 Fire Putty+ - mm	Aperture mm	Classification
Høiax 25mm PEX pipe in pipe hose	Single or double Høiax Push Wallbox 15mm*	174 x 64 x 4 mm pad around pipe / 50 Ø x 25 mm at back of the box	63 Ø	EI 90
Cables up to 14 mm diameter	UK standard double socket box, maximum 130mm wide x 70mm high x 47mm deep, each with up to 22mm hole cut to accept the cables	Interior of box fully lined with pad	Maximum 135 wide x 75 high	EI 60

*Fixed directly to studs or with steel plate between studs.

Declaration of Performance SikaSeal-632 Fire Putty+ 30816702 2021.12 , ver. 1 1549



A.1.2 Cable penetration seals with 4 mm thick SikaSeal-632 Fire Putty+ in socket box



A.1.2.1 Single side penetration seal with cables in socket boxes

Services	Socket box	SikaSeal-632 Fire Putty+	Position	Aperture mm	Classificatio n
Cables up to 14 mm diameter	Schneider Electric Ref. IMT 36026 connection box, 72mm wide x 90mm high x 50mm deep	Fitted lining the back of the back box	Side by side – 1 fitted to each face, or separated	73 wide x 91 High x 51 deep	E 60, EI 45
Cables up to 14 mm diameter	Elko 4189 1223720 connection box, 72mm wide x 90mm high x 58mm deep	Interior of box fully lined with pad	Adjacent – 1 fitted to each face, or separated	92 wide x 112 High	EI 90
Cables up to 14 mm diameter	ELKO 5421 123740 connection box, 73mm wide x 73mm high x 55mm deep	Interior of box fully lined with pad	Side by side – 1 fitted to each face, or separated	74 wide x 74 High	EI 90

Declaration of Performance SikaSeal-632 Fire Putty+ 30816702 2021.12 , ver. 1 Template for translation. Only for internal use



BUILDING TRUST

4/73

1549

A.1.3 Double sided penetration seal with cables

Penetration Seal: Cables (single or bundled up to 50 mm Ø) penetrating through a flexible or rigid wall construction and fitted at any position within the aperture, sealed with a 15mm diameter cord of SikaSeal-632 Fire Putty+ on both sides of the wall. Maximum annular space 10 mm (A1) and minimum separation between penetration seals 30 mm (A2).
Construction details:
Gypsum board
SikaSeal®-632 Fire Putty+
Gypsum board

A.1.3.1

Services	Classification
Blank seal with a 15 mm deep cord of SikaSeal-632 Fire Putty+ on both sides of the wall	EI 120
Cables up to 21 mm diameter, single or in a bundle up to 50 mm diameter*	EI 120
Cables up to 80 mm diameter, single or in a bundle up to 50 mm diameter*	EI 60

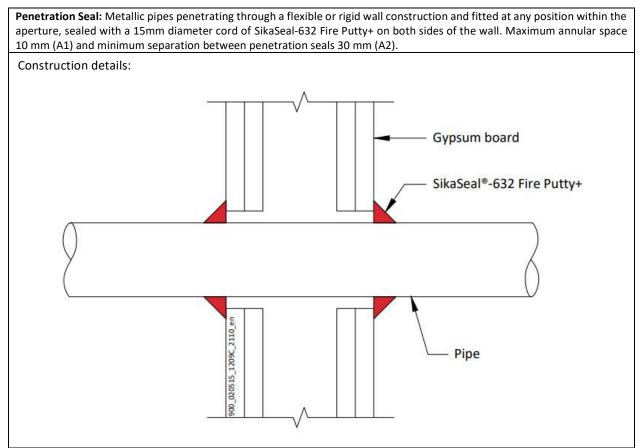
* Cable specification from EN 1366-3 standard cable configuration

Declaration of Performance SikaSeal-632 Fire Putty+

SikaSeal-632 Fire Putty 30816702 2021.12 , ver. 1 1549



A.1.4 Double sided penetration seal with metallic pipes



A.1.4.1

Services	Insulation	Classification
Mild or stainless steel pipe		
Maximum 22 mm diameter*	None needed	EI 120 C/U
23-30 mm diameter*	None needed	E 120, EI 45 C/U
ALUPEX pipe	-	-
16 mm diameter*	None needed	EI 120 C/C
17-20 mm diameter*	None needed	E 120, EI 90 C/C
Copper or steel pipe		
6 mm diameter*	None needed	EI 120 C/C
7-12 mm diameter*	None needed	E 120, EI 60 C/C

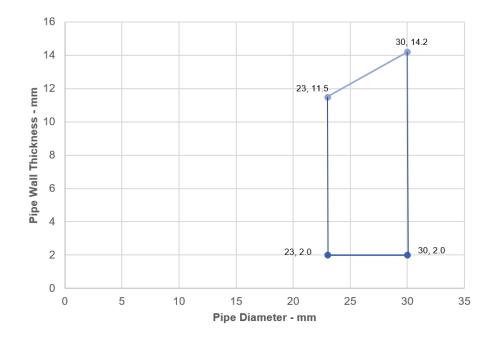
*See below graphs for interpolation pipe sizes

Declaration of Performance SikaSeal-632 Fire Putty+ 30816702 2021.12 , ver. 1 1549



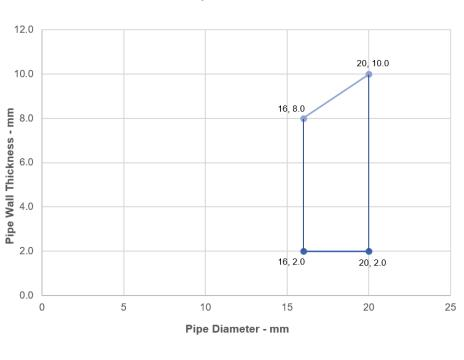






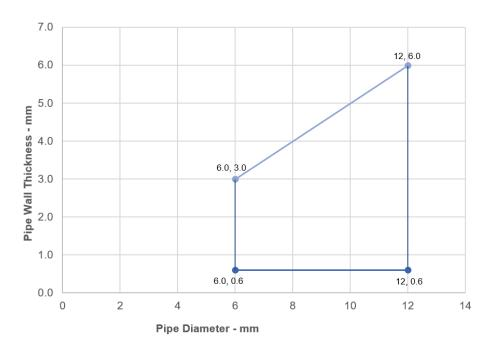
Template for translation. Only for internal use











Template for translation. Only for internal use

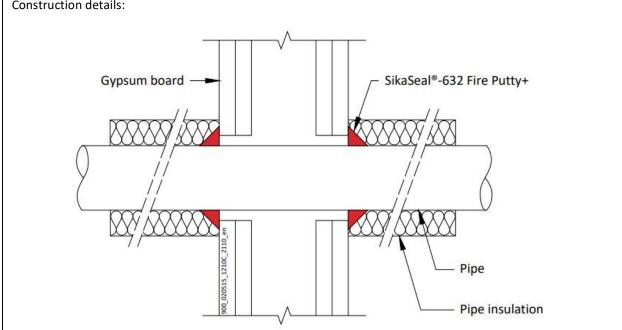


BUILDING TRUST

8/73

A.1.5 Double sided penetration seal with insulated metallic pipes, Local Interrupted (LI)

Penetration Seal: Metallic pipes insulated with minimum 80 kg/m³ density mineral wool insulation, Local Interrupted (LI), penetrating through a flexible or rigid wall construction, fitted at any position within the aperture, sealed with a 15mm diameter cord of SikaSeal-632 Fire Putty+ on both sides of the wall. Maximum annular space 10 mm (A1) and minimum separation between penetration seals 30 mm (A2). Construction details:



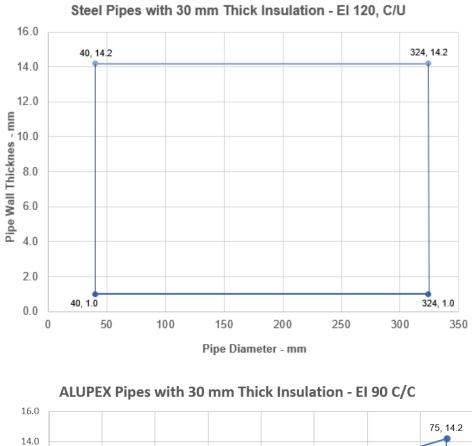
A.1.5.1

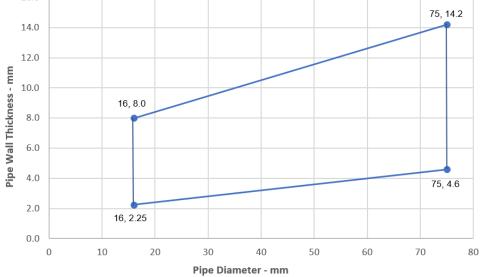
Services	Insulation	Classification		
Mild or stainless steel pipe, with minir	Mild or stainless steel pipe, with minimum 80 kg/m ³ density mineral wool insulat			
Maximum 40 mm diameter*	Minimum 20 mm thick insulation, 500 mm long butted up to the wall on both faces	EI 120 C/U		
40-324 mm diameter*	Minimum 30 mm thick insulation, 500 mm long butted up to the wall on both faces	EI 120 C/U		
Copper or steel pipe with minimum 80				
Maximum 54 mm diameter/1.2-14.2 mm wall	Minimum 20 mm thick insulation, 500 mm long butted up to the wall on both faces	E 90, EI 60 C/C		
ALUPEX pipe with minimum 80 kg/m ³	density mineral wool insulation			
Maximum 16 mm diameter*	Minimum 20 mm thick insulation, 500 mm long butted up to the wall on both faces	EI 90 C/C		
Maximum 75 mm diameter*	Minimum 30 mm thick insulation, 500 mm long butted up to the wall on both faces	EI 90 C/C		

*See below graphs for interpolation pipe sizes

Declaration of Performance SikaSeal-632 Fire Putty+ 30816702 2021.12 , ver. 1 1549





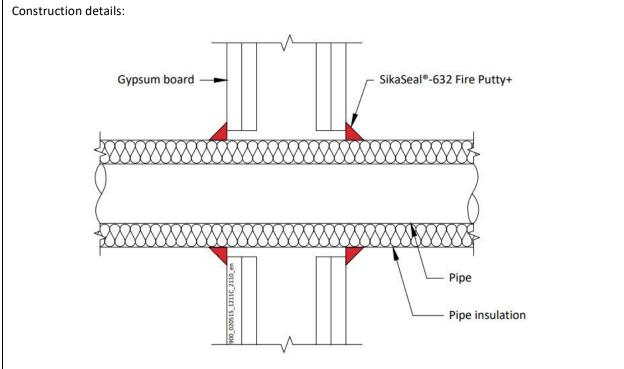


Template for translation. Only for internal use



A.1.6 Double sided penetration seal with insulated metallic pipes, Continuous Sustained (CS)

Penetration Seal: Metallic pipes insulated with minimum 80 kg/m³ density mineral wool insulation, Continuous Sustained (CS), penetrating through a flexible or rigid wall construction, fitted at any position within the aperture, sealed with a 15 mm diameter cord of SikaSeal-632 Fire Putty+ on both sides of the wall. Maximum annular space 10 mm (A1) and minimum separation between penetration seals 30 mm (A2).



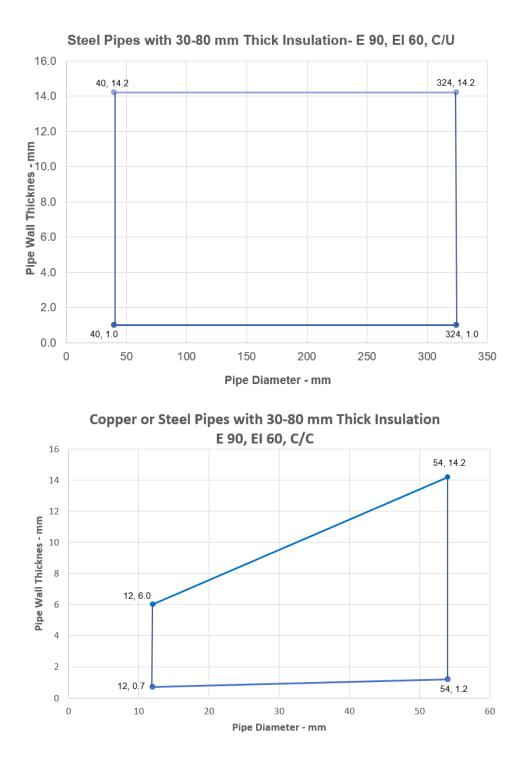
A.1.6.1

Services	ervices Insulation		
Mild or stainless steel pipe, with minimum 8	80 kg/m ³ density mineral wool insu	lation	
Maximum 40 mm diameter*	20 mm thick	EI 120 C/U	
40-324 mm diameter*	30-80 mm thick	E 90, EI 60 C/U	
Copper or steel pipe with minimum 80 kg/m	n ³ density mineral wool insulation		
Maximum 12 mm diameter/0.7-6.0 mm wall*	20 mm thick	E90, EI 60 C/C	
Maximum 54 mm diameter/1.2-14.2 mm wall,	30-80 mm thick	E 90, EI 60 C/C	
ALUPEX pipe with minimum 80 kg/m ³ density mineral wool insulation			
Maximum 16 mm diameter*	20 mm thick	EI 90 C/C	
Maximum 75 mm diameter*	30-80 mm thick	EI 90 C/C	

*See below graphs for interpolation pipe sizes

Declaration of Performance SikaSeal-632 Fire Putty+ 30816702 2021.12 , ver. 1 1549 Template for translation. Only for internal use



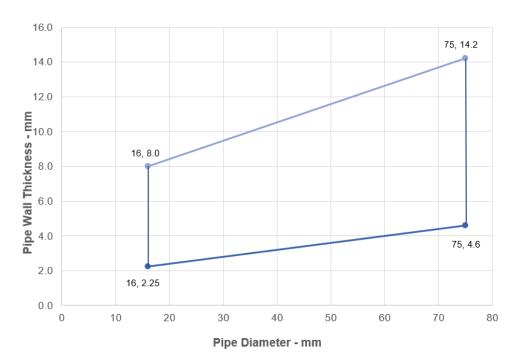


Template for translation. Only for internal use



BUILDING TRUST

12/73



ALUPEX Pipes with 30-80 mm Thick Insulation - El 90 C/C

Declaration of Performance SikaSeal-632 Fire Putty+ 30816702 Template for translation. Only for internal use



BUILDING TRUST

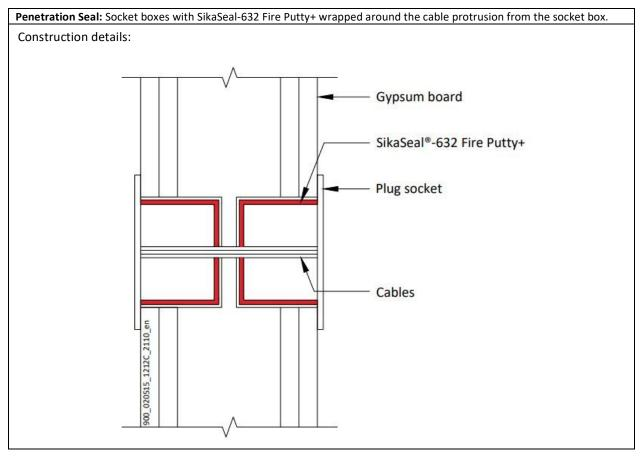
13/73

1549

2021.12 , ver. 1

A.2 Flexible wall constructions with wall thickness of minimum 120 mm

A.2.1 Cable penetration seals with 4 mm thick SikaSeal-632 Fire Putty+ in socket box



A.2.1.1 Double side penetration seal with cables in socket boxes

Services	Socket box	SikaSeal-632	Position	Aperture	Classificatio
		Fire Putty+		mm	n
Cables up to 14 mm diameter	UK standard double socket box, maximum 130mm wide x 70mm high x 48mm deep, each with a	Interior of box	Back to back – 1 fitted to	Maximum	
2.5 mm twin and earth cables	25mm wide x 14mm high knock out section centrally located at the bottom back angle of the box to accept the cables	fully lined with pad	each face, or separated	135 wide x 72 High	EI 120

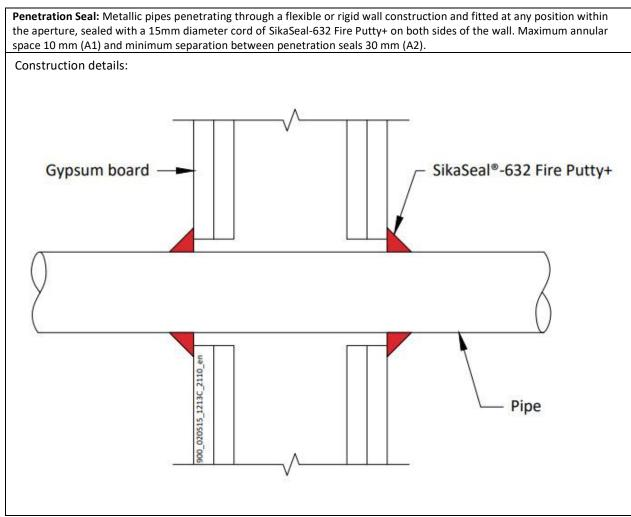
Declaration of Performance SikaSeal-632 Fire Putty+ 30816702 2021.12 , ver. 1 1549 Template for translation. Only for internal use



BUILDING TRUST

14/73

A.2.2 Double sided penetration seal with metallic pipes



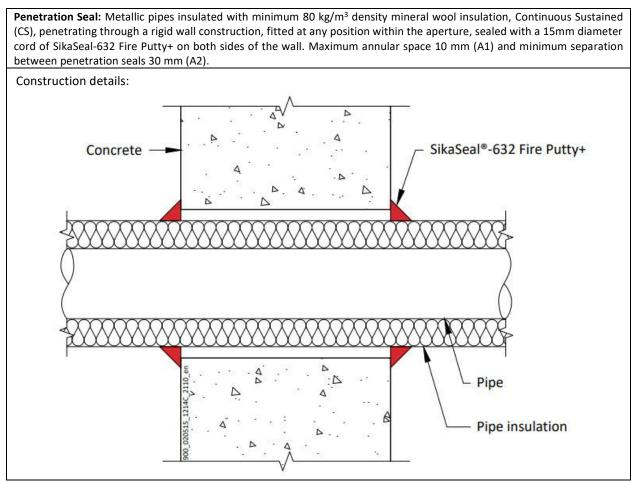
A.2.2.1

Services	Insulation	Classification
Mild or stainless steel pipe		
Maximum 324 mm diameter/6.35-14.2 mm wall	None needed	E 90, EI 20 C/U
ALUPEX pipe		
Maximum 75 mm diameter/4.6-14.2 mm wall	None needed	EI 90 C/C
Copper or steel pipe		
Maximum 54 mm diameter/1.2-14.2 mm wall	None needed	E 90, EI 15 C/C

Declaration of Performance SikaSeal-632 Fire Putty+ 30816702 2021.12 , ver. 1 1549 Template for translation. Only for internal use



A.3 Rigid wall constructions with wall thickness of minimum 150 mm



A.3.1 Double sided penetration seal with insulated metallic pipes, Continuous Sustained (CS)

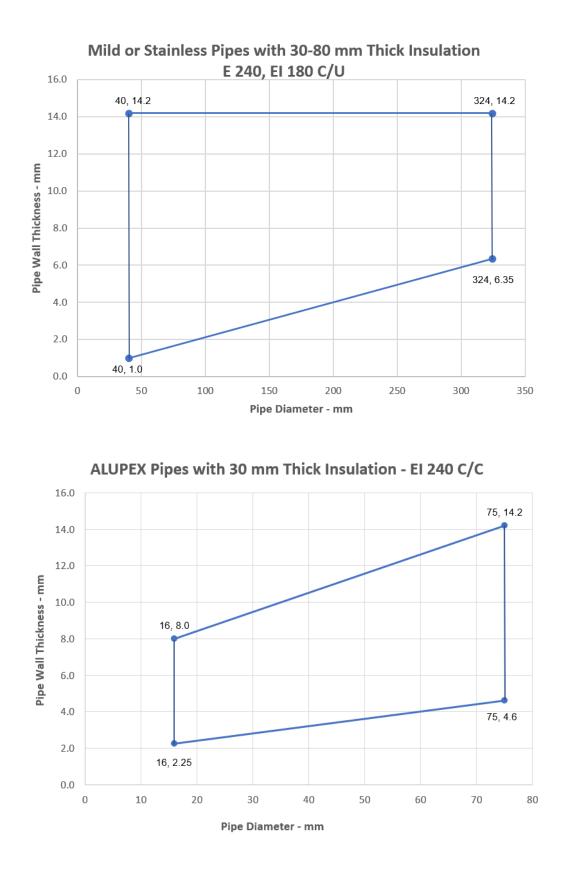
A.3.1.1

Services	Insulation	Classification		
Mild or stainless steel pipe, with minimum a	80 kg/m ³ density mineral wool insu	lation		
Maximum 40 mm diameter*	20 mm thick	EI 120 C/U		
Maximum 324 mm diameter*	30-80 mm thick	E 240, EI 180 C/U		
Copper or steel pipe with minimum 80 kg/m ³ density mineral wool insulation				
Maximum 54 mm diameter/1.2-14.2 mm wall	20 mm thick	E 240, EI 120 C/C		
ALUPEX pipe with minimum 80 kg/m ³ density mineral wool insulation				
Maximum 16 mm diameter*	20 mm thick	EI 240 C/C		
Maximum 75 mm diameter*	30 mm thick	EI 240 C/C		

*See below graphs for interpolation pipe sizes

Declaration of Performance SikaSeal-632 Fire Putty+ 30816702 2021.12 , ver. 1 1549





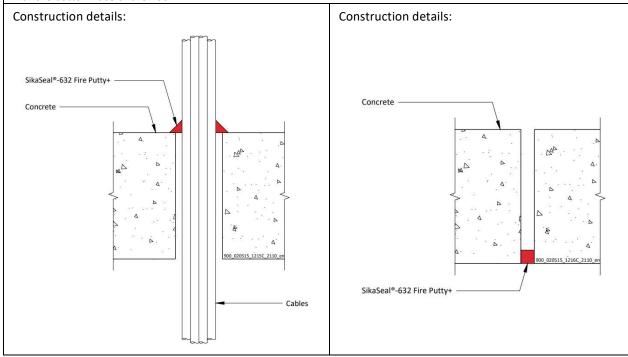
Template for translation. Only for internal use



A.4 Rigid floor constructions with floor thickness of minimum 150 mm

A.4.1 Single sided penetration seal with cables

Penetration Seal: Cables (single or bundled up to 50 mm \emptyset) penetrating through a rigid floor construction and fitted at any position within the aperture, sealed with a 15mm diameter cord of SikaSeal-632 Fire Putty+ on the top face of the floor. Maximum annular space 10 mm (A1) and minimum separation between penetration seals 30 mm (A2). When incorporating blank penetration seals, the aperture is sealed with 15mm wide by 15mm thick cord of SikaSeal-632 Fire Putty+, applied flush with the bottom face of the floor.



A.4.1.1

Services	Classification
None (blank)	E 120, El 30
Cables up to 21 mm diameter in tied bundles up to 50 mm diameter*	E 120, El 60
Cables up to 21 mm diameter*	EI 120
Cables 22-50 mm diameter*	E 120, El 90
Cables 51-80 mm diameter*	E 120, El 60
Single 'A1' type cable*	EI 240
Single 'C3' type cable*	EI 240
Single 'E' type cable*	EI 120
Single 'D1' type cable*	EI 120
Single 'D2' type cable*	EI 120
Single 'D3' type cable*	E 240, El 60

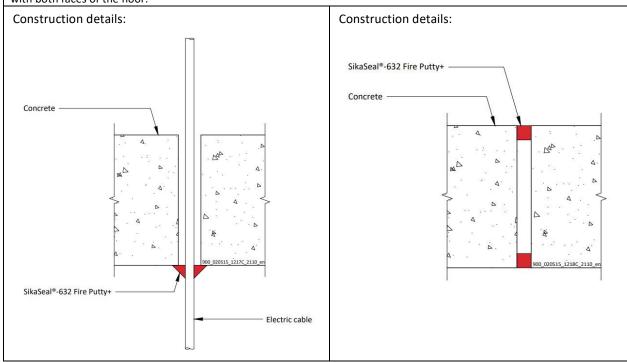
* Cable specification from EN 1366-3 standard cable configuration

Declaration of Performance SikaSeal-632 Fire Putty+ 30816702 2021.12 , ver. 1 1549



A.4.2 Single sided penetration seal with cables

Penetration Seal: Cables (single or bundled up to 75 mm \emptyset) penetrating through a rigid floor construction and fitted at any position within the aperture, sealed with a 15mm diameter cord of SikaSeal-632 Fire Putty+ on the bottom face of the floor. Maximum annular space 10 mm (A1) and minimum separation between penetration seals 30 mm (A2). When incorporating blank penetration seals, the aperture is sealed with 15mm wide by 15mm thick cord of SikaSeal-632 Fire Putty+, applied flush with both faces of the floor.



A.4.2.1

Services	Seal size	Classification
None (blank)	15mm deep	EI 120
Cables up to 21 mm diameter in tied bundles up to 75mm diameter*	15 mm diameter	E 60, EI 45
Cables up to 21 mm diameter*	cord	E 120, El 60
Cables 22-80 mm diameter*		E 90, EI 45

* Cable specification from EN 1366-3 standard cable configuration

Declaration of Performance SikaSeal-632 Fire Putty+ 30816702 Template for translation. Only for internal use



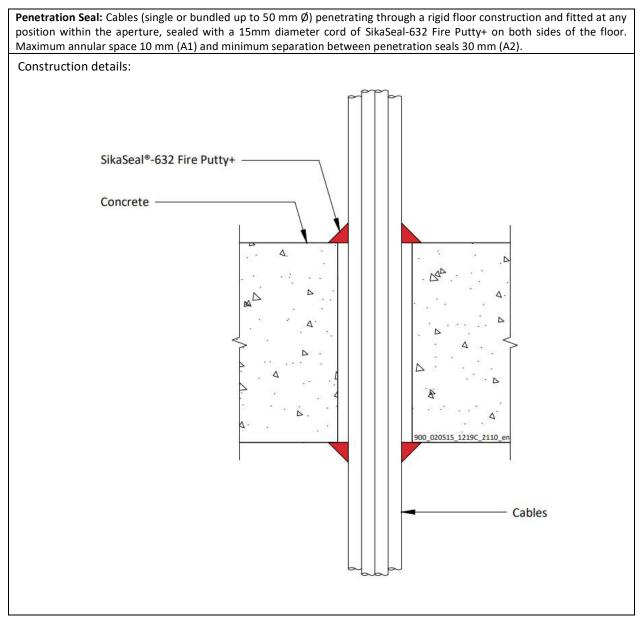
BUILDING TRUST

19/73

1549

2021.12 , ver. 1

A.4.3 Double sided penetration seal with cables



A.4.3.1

Services	Seal size	Classification
Cables up to 21 mm diameter in tied bundles up to 50 mm diameter*	15 mm diameter cord	EI 240

* Cable specification from EN 1366-3 standard cable configuration

Declaration of Performance SikaSeal-632 Fire Putty+ 30816702 2021.12 , ver. 1 1549 Template for translation. Only for internal use



A.4.4 Single sided penetration seal with metallic pipes

Penetration Seal: Metallic pipes penetrating through a rigid floor construction and fitted at any position within the aperture, sealed with a 15mm diameter cord of SikaSeal-632 Fire Putty+ on the bottom face of the floor. Maximum annular space 10 mm (A1) and minimum separation between penetration seals 30 mm (A2). Construction details: Concrete 4 N D ٨ AM D ٨ N Δ 00_020515_12200 2110 SikaSeal®-632 Fire Putty+ Pipe

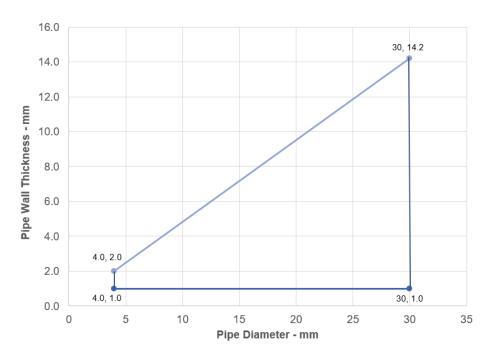
A.4.4.1

Services	Insulation	Classification
Mild or stainless steel pipe		
4 mm diameter*	None needed	EI 120 C/U
5-30 mm diameter*	None needed	E 120, EI 45 C/U
Copper or steel pipe		
6 mm diameter*	None needed	E 120, EI 90 C/C
7-12 mm diameter*	None needed	E 120, EI 30 C/C

*See below graphs for interpolation pipe sizes

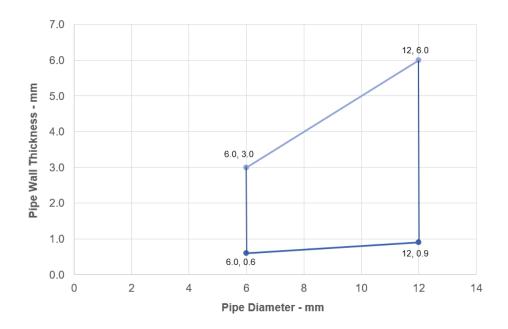
Declaration of Performance SikaSeal-632 Fire Putty+ 30816702 2021.12 , ver. 1 1549 Template for translation. Only for internal use







Copper Pipes - E 120, El 30 C/C



Template for translation. Only for internal use



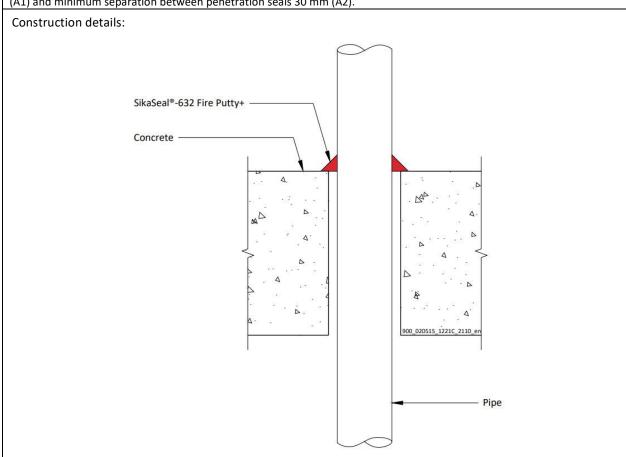
BUILDING TRUST

22/73

1549

A.4.5 Single sided penetration seal with metallic pipes

Penetration Seal: Metallic pipes penetrating through a rigid floor construction and fitted at any position within the aperture, sealed with a 15mm diameter cord of SikaSeal-632 Fire Putty+ on the top face of the floor. Maximum annular space 10 mm (A1) and minimum separation between penetration seals 30 mm (A2).



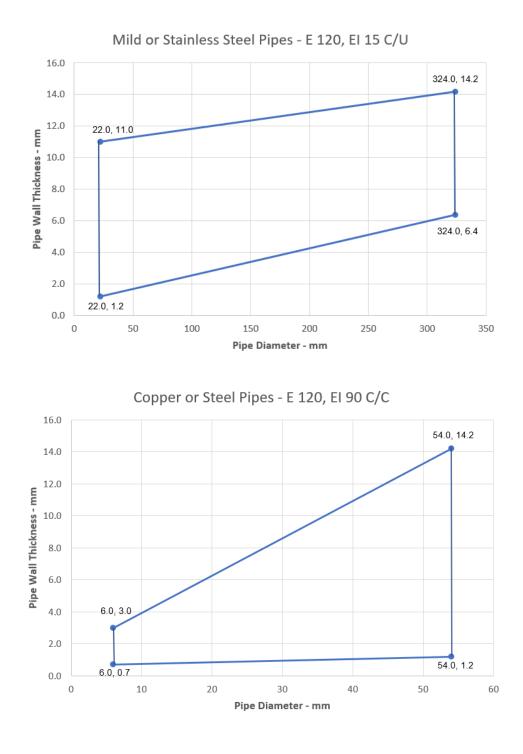
A.4.5.1

Services	Insulation	Classification
Mild or stainless steel pipe		
Maximum 22 mm diameter/1.2-11.0 mm wall*	None needed	EI 120 C/U
Maximum 324 mm diameter/6.35-14.2 mm wall*	None needed	E 240, EI 15 C/U
Copper or steel pipe		
6 mm diameter*	None needed	EI 120 C/C
7-10 mm diameter*	None needed	E 120, EI 90 C/C
Maximum 54 mm diameter/1.2-14.2 mm wall	None needed	E 120 C/C
ALUPEX pipe		
16-20 mm diameter*	None needed	EI 240 C/C
Maximum 75 mm diameter/4.6-14.2 mm wall	None needed	E 45, EI 30 C/C

*See below graphs for interpolation pipe sizes

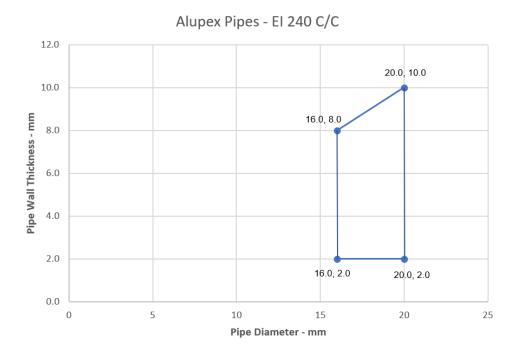
Declaration of Performance SikaSeal-632 Fire Putty+ 30816702 2021.12 , ver. 1 1549





Template for translation. Only for internal use



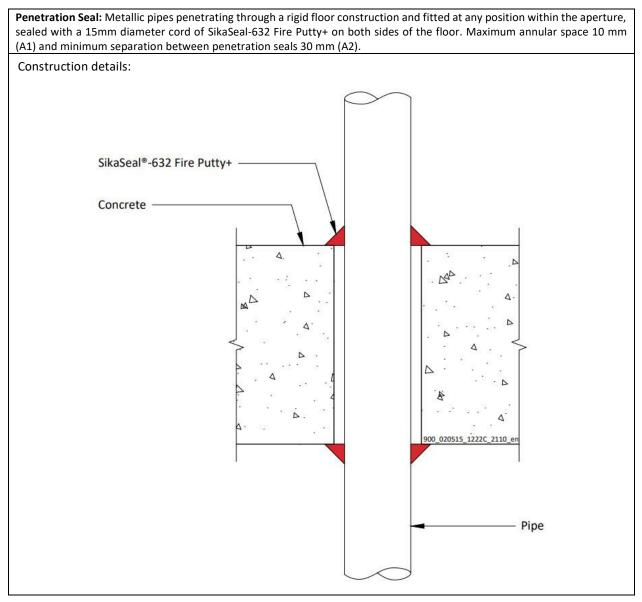


Declaration of Performance SikaSeal-632 Fire Putty+

30816702 2021.12 , ver. 1 1549 Template for translation. Only for internal use



A.4.6 Double sided penetration seal with metallic pipes



A.4.6.1

Services	Insulation	Classification
Copper or steel pipe		
Maximum 10 mm diameter/0.7-14.2 mm wall	None needed	E 240, EI 180 C/C

Declaration of Performance SikaSeal-632 Fire Putty+ Template for translation. Only for internal use



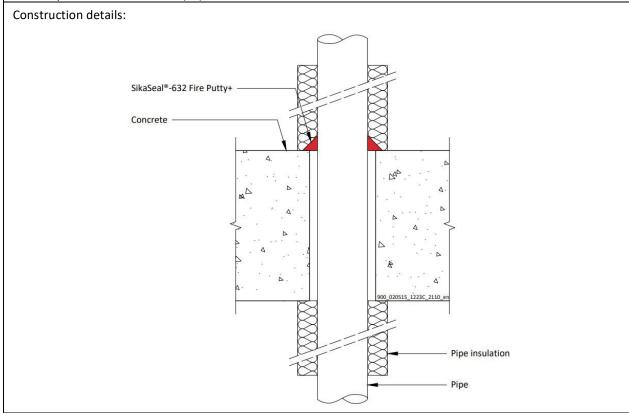
26/73

1549

30816702 2021.12 , ver. 1

A.4.7 Single sided penetration seal with insulated metallic pipes, Local Interrupted (LI)

Penetration Seal: Metallic pipes insulated with minimum 80 kg/m³ density mineral wool insulation, Local Interrupted (LI), penetrating through a rigid floor construction, fitted at any position within the aperture, sealed with a 15 mm diameter cord of SikaSeal-632 Fire Putty+ on the top face of the floor. Maximum annular space 10 mm (A1) and minimum separation between penetration seals 30 mm (A2).



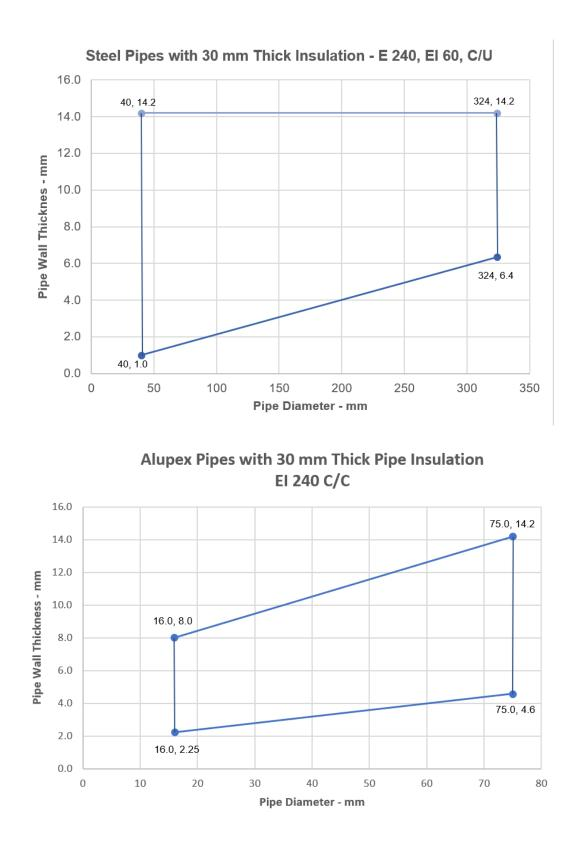
A.4.7.1 Single sided penetration seal with partially insulated metallic pipes

Services	Insulation	Classification
Mild or stainless steel pipe, with minimum 8	0 kg/m ³ density mineral wool insula	ation
Maximum 40 mm diameter*	Minimum 20 mm thick insulation, 500 mm long butted up to each face of the floor	EI 240 C/U
41-324 mm diameter*	Minimum 30 mm thick insulation, 500 mm long butted up to each face of the floor	E 240, EI 60 C/U
ALUPEX pipe with minimum 80 kg/m ³ density mineral wool insulation		
Maximum 16 mm diameter/2.25-8.0 mm wall*	Minimum 20 mm thick insulation, 500 mm long butted up to each face of the floor	EI 240 C/C
Maximum 75 mm diameter/4.6-14.2 mm wall*	Minimum 30 mm thick insulation, 500 mm long butted up to each face of the floor	EI 240 C/C

*See below graphs for interpolation pipe sizes

Declaration of Performance SikaSeal-632 Fire Putty+ 30816702 2021.12 , ver. 1 1549



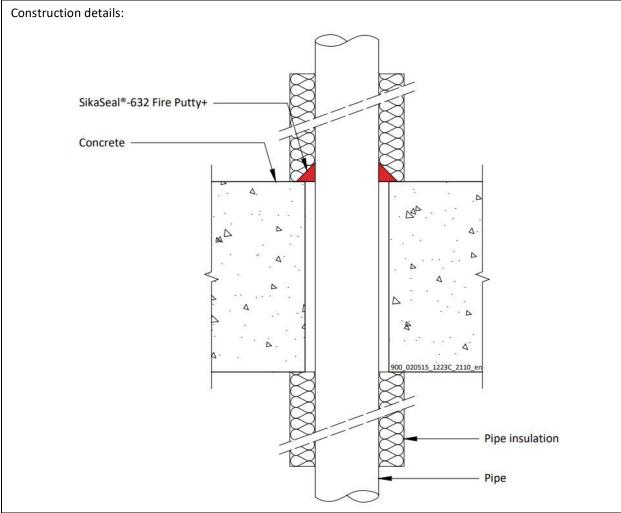


Template for translation. Only for internal use



A.4.8 Single sided penetration seal with insulated metallic pipes, Local Interrupted (LI)

Penetration Seal: Metallic pipes insulated with minimum 75 kg/m³ density glass or mineral wool insulation, Local Interrupted (LI), penetrating through a rigid floor construction, fitted at any position within the aperture, sealed with a 15 mm diameter cord of SikaSeal-632 Fire Putty+ on the top face of the floor. Maximum annular space 10 mm (A1) and minimum separation between penetration seals 30 mm (A2).



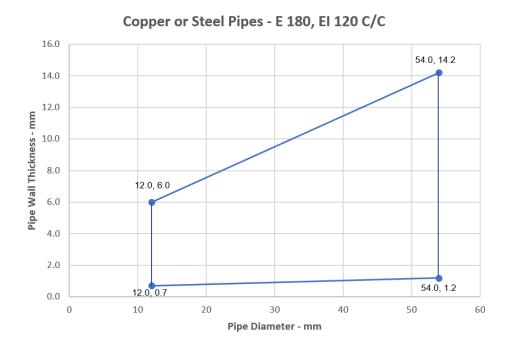
A.4.8.1

Services	Insulation	Classification
Copper or steel pipe with minimum 75 kg/n	n ³ density glass or mineral wool ins	ulation
Maximum 12 mm diameter/0.7-14.2 mm wall*	Minimum 20 mm thick	EI 240 C/C
Maximum 54 mm diameter/1.2-14.2 mm wall*	insulation, 500 mm long butted up to each face of the floor	E 180, EI 120 C/C

*See below graphs for interpolation pipe sizes

Declaration of Performance SikaSeal-632 Fire Putty+ 30816702 2021.12 , ver. 1 1549





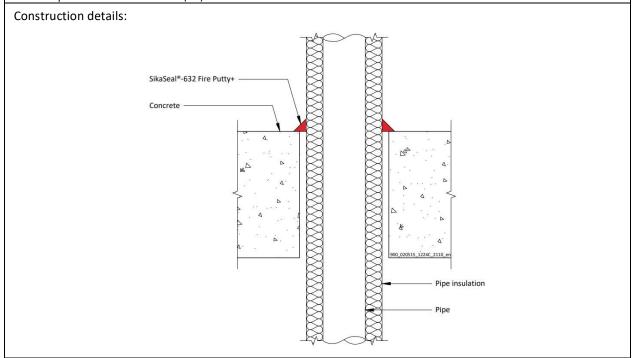
Declaration of Performance SikaSeal-632 Fire Putty+

SikaSeal-632 Fire Putty 30816702 2021.12 , ver. 1 1549 Template for translation. Only for internal use



A.4.9 Single sided penetration seal with insulated metallic pipes, Continuous Sustained (CS)

Penetration Seal: Metallic pipes insulated with minimum 80 kg/m³ density mineral wool insulation, Continuous Sustained (CS), penetrating through a rigid floor construction, fitted at any position within the aperture, sealed with a 15mm diameter cord of SikaSeal-632 Fire Putty+ on the top face of the floor. Maximum annular space 10 mm (A1) and minimum separation between penetration seals 30 mm (A2).



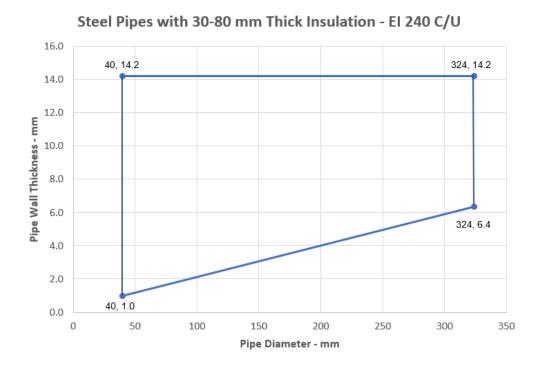
A.4.9.1

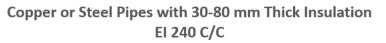
Services	Insulation	Classification
Mild or stainless steel pipe, with minimum 8	80 kg/m ³ density mineral wool insu	lation
Maximum 40 mm diameter/1.0-14.2 mm wall	20 mm thick	EI 240 C/U
Maximum 324 mm diameter*	30-80mm thick	EI 240 C/U
Copper or steel pipe with minimum 80 kg/m ³ density mineral wool insulation		
Maximum 12 mm diameter/0.7-6.0 mm wall*	20 mm thick	EI 240 C/C
Maximum 54 mm diameter/1.2-14.2 mm wall*	30-80mm thick	EI 240 C/C
ALUPEX pipe with minimum 80 kg/m ³ density mineral wool insulation		
Maximum 16 mm diameter/2.25-8.0 mm wall*	20 mm thick	EI 240 C/C
Maximum 75 mm diameter/4.6-14.2 mm wall*	30-80mm thick	EI 240 C/C

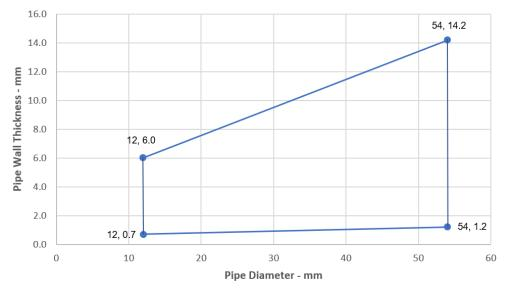
*See below graphs for interpolation pipe sizes

Declaration of Performance SikaSeal-632 Fire Putty+ 30816702 2021.12 , ver. 1 1549 Template for translation. Only for internal use







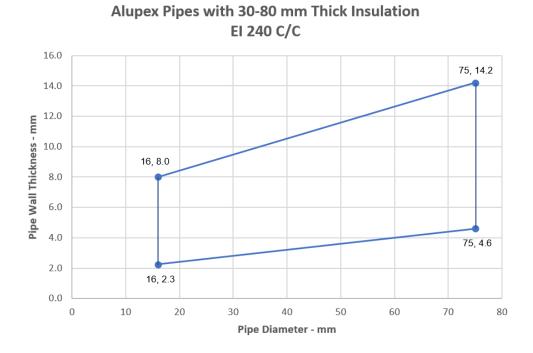


Template for translation. Only for internal use



BUILDING TRUST

32/73



Template for translation. Only for internal use

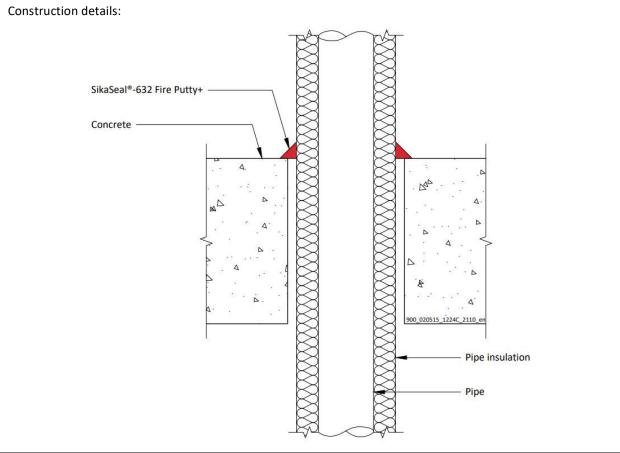


33/73

1549

A.4.10 Single sided penetration seal with insulated metallic pipes, Continuous Sustained (CS)

Penetration Seal: Metallic pipes insulated with minimum 75 kg/m³ density glass wool insulation, Continuous Sustained (CS), penetrating through a rigid floor construction, fitted at any position within the aperture, sealed with a 15mm diameter cord of SikaSeal-632 Fire Putty+ on the top face of the floor. Maximum annular space 10 mm (A1) and minimum separation between penetration seals 30 mm (A2).



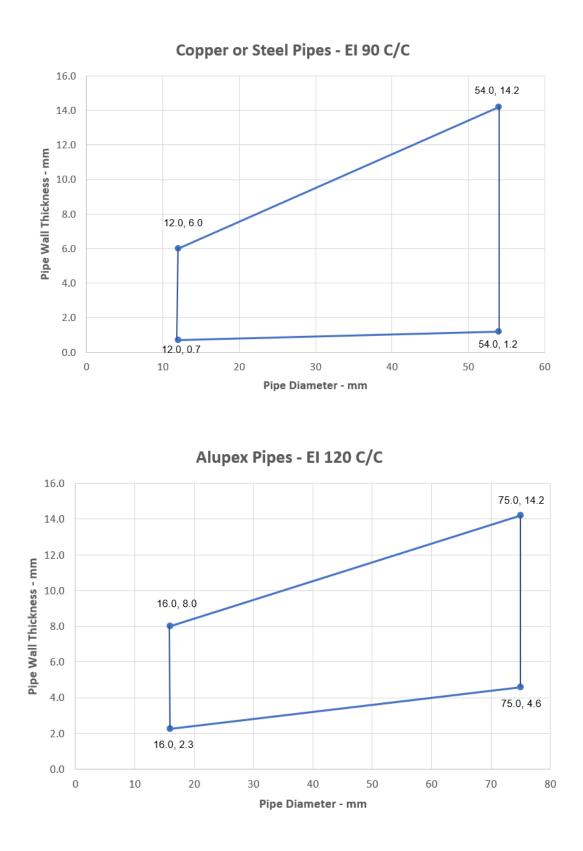
A.4.10.1

Services	Insulation	Classification
Copper or steel pipe with minimum 75 kg/n	n ³ density glass wool insulation	
Maximum 12 mm diameter/0.7-6.0 mm wall*	20 mm thick	EI 240, EI 90 C/C
Maximum 54 mm diameter/1.2-14.2 mm wall*	20-40mm thick	EI 90 C/C
ALUPEX pipe with minimum 75 kg/m ³ density glass wool insulation		
Maximum 16 mm diameter/2.25-8.0 mm wall*	20 mm thick	EI 120 C/C
Maximum 75 mm diameter/4.6-14.2 mm wall*	20-50mm thick	EI 120 C/C

*See below graphs for interpolation pipe sizes

Declaration of Performance SikaSeal-632 Fire Putty+ 30816702 2021.12 , ver. 1 1549



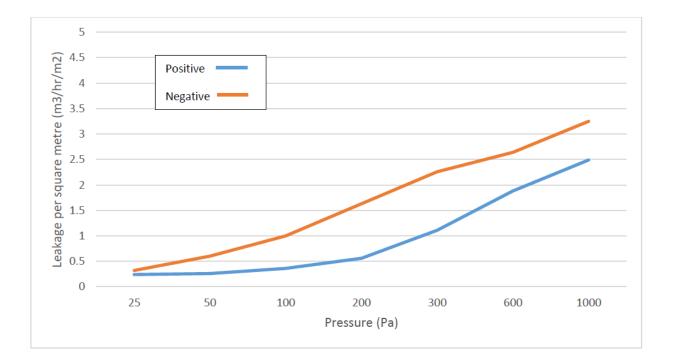


Template for translation. Only for internal use



ANNEX B – AIR PERMEABILITY – SIKASEAL-632 FIRE PUTTY+

Product tested	SikaSeal-632 Fire Putty+ Cord around 48mm electrical cable in 58r		
Si	Immary of testing procedure		Result
	Pressure (Pa)	Leakage (m ³ /h)	Leakage (m ³ /m ² /h)
	25	0.32	N/A
	50	0.60	N/A
D	100	1.00	N/A
Results under negative chamber pressure	200	1.63	N/A
	300	2.26	N/A
	600	2.64	N/A
	1000	3.25	N/A
Results under positive chamber pressure	25	0.24	N/A
	50	0.26	N/A
	100	0.36	N/A
	200	0.56	N/A
	300	1.11	N/A
	600	1.88	N/A
	1000	2.49	N/A



Declaration of Performance SikaSeal-632 Fire Putty+

30816702 2021.12 , ver. 1 1549 Template for translation. Only for internal use



BUILDING TRUST

36/73

8 APPROPRIATE TECHNICAL DOCUMENTATION AND/OR -SPECIFIC TECHNICAL DOCUMENTATION

The performance of the product identified above is in conformity with the set of declared performance/s. This declaration of performance is issued, in accordance with Regulation (EU) No 305/2011, under the sole responsibility of the manufacturer identified above.

Signed for and on behalf of the manufacturer by:

Name : Tomasz Gutowski Function: Corporate Standardization and Approvals At Warsaw on 08 December 2021 Name : Maciej Michalewski Function: Standardization and Approvals At Warsaw on 08 December 2021

End of information as required by Regulation (EU) No 305/2011

Declaration of Performance SikaSeal-632 Fire Putty+ 30816702 2021.12 , ver. 1 1549 Template for translation. Only for internal use



FULL CE MARK

CE
21
Sika Services AG, Zurich, Switzerland
30816702
Resistance to fire - Annex A
Air permeability – Annex B
Durability Z ₂
Airborne sound insulation - Rw (C;Ctr)= 67 (-2;-7) dB

Declaration of Performance SikaSeal-632 Fire Putty+ 30816702 2021.12 , ver. 1 Template for translation. Only for internal use



BUILDING TRUST

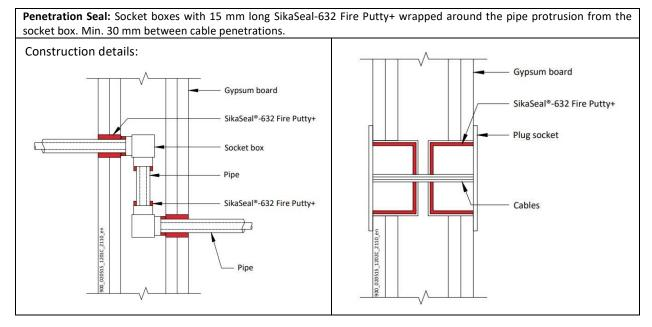
38/73

1549

ANNEX A – RESISTANCE TO FIRE CLASSIFICATION – SIKASEAL-632 FIRE PUTTY+

A.1 Flexible wall constructions with wall thickness of minimum 100 mm

A.1.1 Pipe and cable penetration seals with 4 mm thick SikaSeal-632 Fire Putty+ in socket box



A.1.1.1 Double side penetration seal with pipes in socket boxes


Services	Socket box	SikaSeal-632 Fire	Aperture	Classification
		Putty+ - mm	mm	
Høiax 25mm PEX pipe in pipe hose	Single or double Høiax Push Wallbox 15mm*	174 x 64 x 4 mm pad around pipe / 50 Ø x 25 mm at back of the box	63 Ø	EI 90
Cables up to 14mm diameter	UK standard double socket box, maximum 130mm wide x 70mm high x 47mm deep, each with up to 22mm hole cut to accept the cables	Interior of box fully lined with pad	Maximum 135 wide x 75 high	EI 60

*Fixed directly to studs or with steel plate between studs.

Declaration of Performance SikaSeal-632 Fire Putty+ 30816702 2021.12 , ver. 1 1549



A.1.2 Cable penetration seals with 4 mm thick SikaSeal-632 Fire Putty+ in socket box



A.1.2.1 Single side penetration seal with cables in socket boxes

Services	Socket box	SikaSeal-632 Fire Putty+	Position	Aperture mm	Classificatio n
Cables up to 14 mm diameter	Schneider Electric Ref. IMT 36026 connection box, 72mm wide x 90mm high x 50mm deep	Fitted lining the back of the back box	Side by side – 1 fitted to each face, or separated	73 wide x 91 High x 51 deep	E 60, EI 45
Cables up to 14 mm diameter	Elko 4189 1223720 connection box, 72mm wide x 90mm high x 58mm deep	Interior of box fully lined with pad	Adjacent – 1 fitted to each face, or separated	92 wide x 112 High	EI 90
Cables up to 14 mm diameter	ELKO 5421 123740 connection box, 73mm wide x 73mm high x 55mm deep	Interior of box fully lined with pad	Side by side – 1 fitted to each face, or separated	74 wide x 74 High	EI 90

Declaration of Performance SikaSeal-632 Fire Putty+ 30816702 2021.12 , ver. 1 Template for translation. Only for internal use



40/73

1549

A.1.3 Double sided penetration seal with cables

Penetration Seal: Cables (single or bundled up to 50 mm Ø) penetrating through a flexible or rigid wall construction and fitted at any position within the aperture, sealed with a 15mm diameter cord of SikaSeal-632 Fire Putty+ on both sides of the wall. Maximum annular space 10 mm (A1) and minimum separation between penetration seals 30 mm (A2).
Construction details:
Gypsum board
SikaSeal®-632 Fire Putty+
Gypsum board
Gypsum board
Gypsum board
Cables

A.1.3.1

Services	Classification
Blank seal with a 15 mm deep cord of SikaSeal-632 Fire Putty+ on both sides of the wall	EI 120
Cables up to 21 mm diameter, single or in a bundle up to 50 mm diameter*	EI 120
Cables up to 80 mm diameter, single or in a bundle up to 50 mm diameter*	EI 60

* Cable specification from EN 1366-3 standard cable configuration

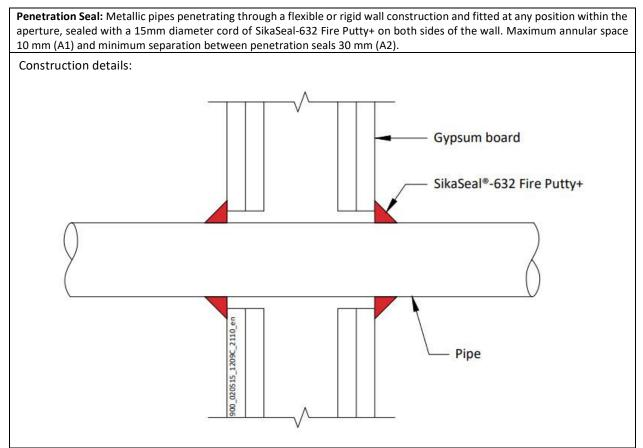
Declaration of Performance SikaSeal-632 Fire Putty+ 30816702 2021.12 , ver. 1 Template for translation. Only for internal use



41/73

1549

A.1.4 Double sided penetration seal with metallic pipes



A.1.4.1

Services	Insulation	Classification
Mild or stainless steel pipe	•	
Maximum 22 mm diameter*	None needed	EI 120 C/U
23-30 mm diameter*	None needed	E 120, EI 45 C/U
ALUPEX pipe		
16 mm diameter*	None needed	EI 120 C/C
17-20 mm diameter*	None needed	E 120, EI 90 C/C
Copper or steel pipe		
6 mm diameter*	None needed	EI 120 C/C
7-12 mm diameter*	None needed	E 120, EI 60 C/C


*See below graphs for interpolation pipe sizes

Declaration of Performance SikaSeal-632 Fire Putty+ 30816702 2021.12 , ver. 1 1549 Template for translation. Only for internal use



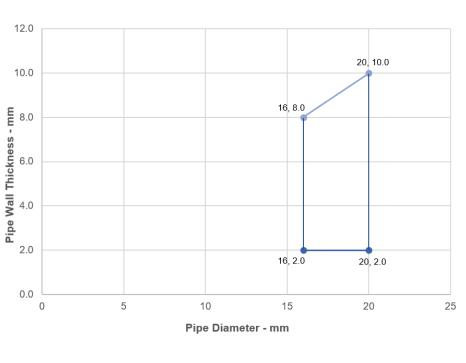






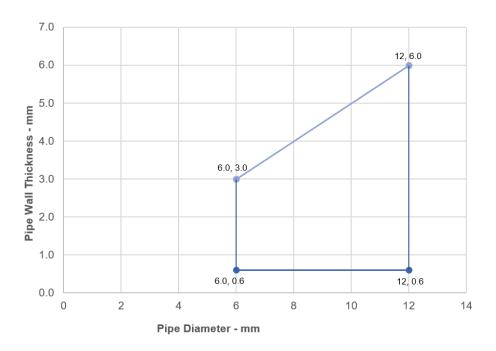
Template for translation. Only for internal use









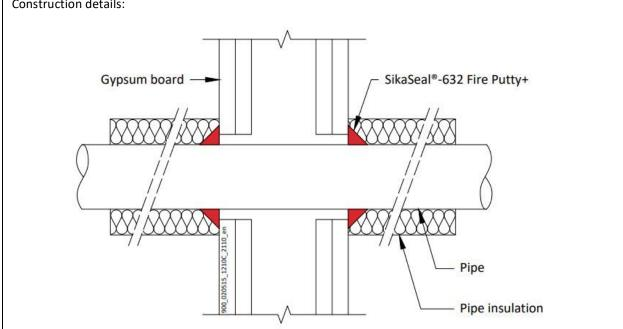


Template for translation. Only for internal use



A.1.5 Double sided penetration seal with insulated metallic pipes, Local Interrupted (LI)

Penetration Seal: Metallic pipes insulated with minimum 80 kg/m³ density mineral wool insulation, Local Interrupted (LI), penetrating through a flexible or rigid wall construction, fitted at any position within the aperture, sealed with a 15mm diameter cord of SikaSeal-632 Fire Putty+ on both sides of the wall. Maximum annular space 10 mm (A1) and minimum separation between penetration seals 30 mm (A2). Construction details:




A.1.5.1

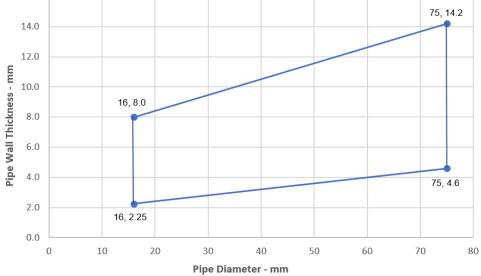
Services	Insulation	Classification	
Mild or stainless steel pipe, with minir	num 80 kg/m ³ density mineral wool insula	ation	
Maximum 40 mm diameter*	Minimum 20 mm thick insulation, 500 mm long butted up to the wall on both faces	EI 120 C/U	
40-324 mm diameter*	Minimum 30 mm thick insulation, 500 mm long butted up to the wall on both faces	EI 120 C/U	
Copper or steel pipe with minimum 80			
Maximum 54 mm diameter/1.2-14.2 mm wall	Minimum 20 mm thick insulation, 500 mm long butted up to the wall on both faces	E 90, EI 60 C/C	
ALUPEX pipe with minimum 80 kg/m ³ density mineral wool insulation			
Maximum 16 mm diameter*	Minimum 20 mm thick insulation, 500 mm long butted up to the wall on both faces	EI 90 C/C	
Maximum 75 mm diameter*	Minimum 30 mm thick insulation, 500 mm long butted up to the wall on both faces	EI 90 C/C	

*See below graphs for interpolation pipe sizes

Declaration of Performance SikaSeal-632 Fire Putty+ 30816702 2021.12 , ver. 1 1549








46/73



A.1.6 Double sided penetration seal with insulated metallic pipes, Continuous Sustained (CS)

Penetration Seal: Metallic pipes insulated with minimum 80 kg/m³ density mineral wool insulation, Continuous Sustained (CS), penetrating through a flexible or rigid wall construction, fitted at any position within the aperture, sealed with a 15 mm diameter cord of SikaSeal-632 Fire Putty+ on both sides of the wall. Maximum annular space 10 mm (A1) and minimum separation between penetration seals 30 mm (A2).



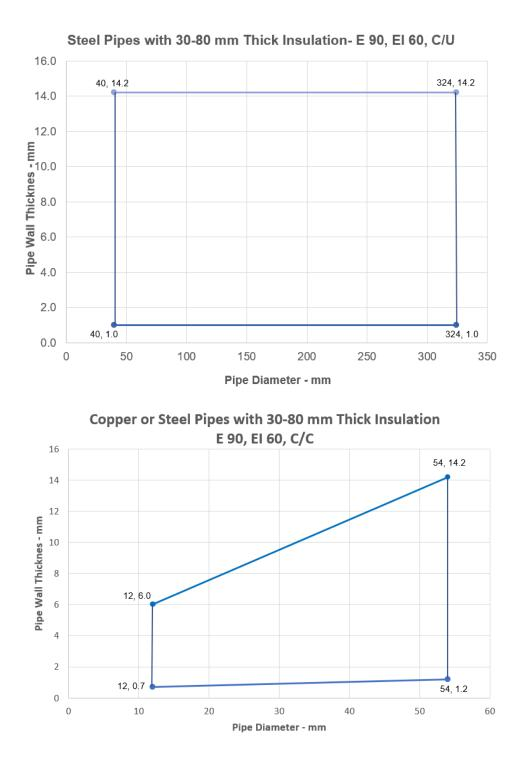
A.1.6.1

Services	Insulation	Classification
Mild or stainless steel pipe, with minimum 8	80 kg/m ³ density mineral wool insu	lation
Maximum 40 mm diameter*	20 mm thick	EI 120 C/U
40-324 mm diameter*	30-80 mm thick	E 90, EI 60 C/U
Copper or steel pipe with minimum 80 kg/m	n ³ density mineral wool insulation	
Maximum 12 mm diameter/0.7-6.0 mm wall*	20 mm thick	E90, EI 60 C/C
Maximum 54 mm diameter/1.2-14.2 mm wall,	30-80 mm thick	E 90, EI 60 C/C
ALUPEX pipe with minimum 80 kg/m ³ density mineral wool insulation		
Maximum 16 mm diameter*	20 mm thick	EI 90 C/C
Maximum 75 mm diameter*	30-80 mm thick	EI 90 C/C

*See below graphs for interpolation pipe sizes

Declaration of Performance SikaSeal-632 Fire Putty+ 30816702 2021.12 , ver. 1 1549 Template for translation. Only for internal use






Template for translation. Only for internal use



BUILDING TRUST

48/73



ALUPEX Pipes with 30-80 mm Thick Insulation - El 90 C/C

Declaration of Performance SikaSeal-632 Fire Putty+

SikaSeal-632 Fire Putt 30816702 2021.12 , ver. 1 1549 Template for translation. Only for internal use




BUILDING TRUST

49/73

A.2 Flexible wall constructions with wall thickness of minimum 120 mm

A.2.1 Cable penetration seals with 4 mm thick SikaSeal-632 Fire Putty+ in socket box



A.2.1.1 Double side penetration seal with cables in socket boxes

Services	Socket box	SikaSeal-632	Position	Aperture	Classificatio
		Fire Putty+		mm	n
Cables up to 14 mm diameter	UK standard double socket box, maximum 130mm wide x 70mm high x 48mm deep, each with a	Interior of box	Back to back – 1 fitted to	Maximum	
2.5 mm twin and earth cables	25mm wide x 14mm high knock out section centrally located at the bottom back angle of the box to accept the cables	fully lined with pad	each face, or separated	135 wide x 72 High	EI 120

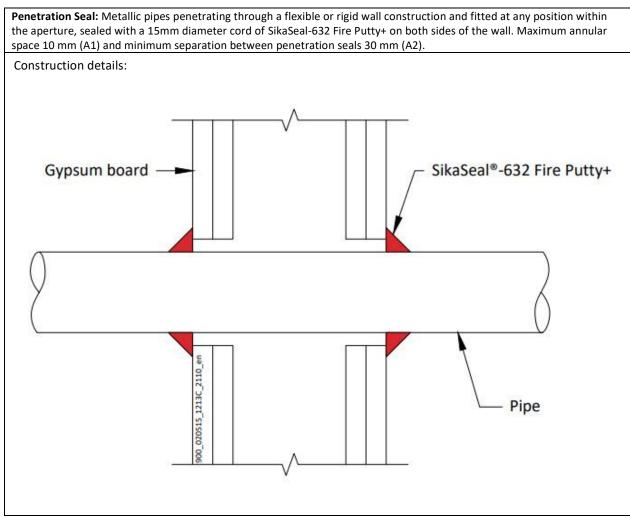
Declaration of Performance SikaSeal-632 Fire Putty+ 30816702 2021.12 , ver. 1 Template for translation. Only for internal use



BUILDING TRUST

1549

A.2.2 Double sided penetration seal with metallic pipes



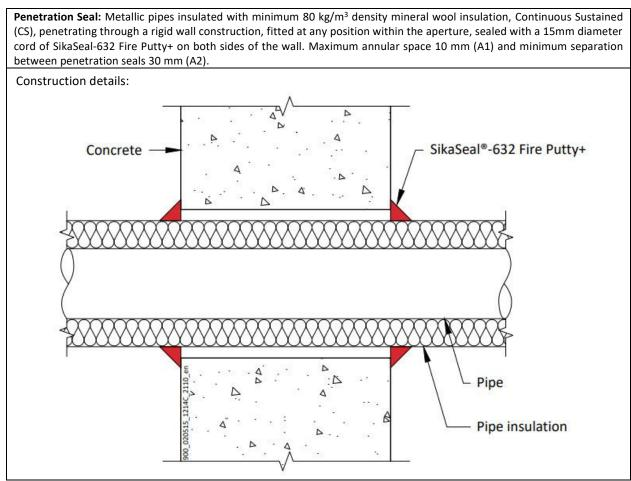
A.2.2.1

Services	Insulation	Classification
Mild or stainless steel pipe		
Maximum 324 mm diameter/6.35-14.2 mm wall	None needed	E 90, EI 20 C/U
ALUPEX pipe		
Maximum 75 mm diameter/4.6-14.2 mm wall	None needed	EI 90 C/C
Copper or steel pipe		
Maximum 54 mm diameter/1.2-14.2 mm wall	None needed	E 90, EI 15 C/C

Declaration of Performance SikaSeal-632 Fire Putty+ 30816702 2021.12 , ver. 1 1549 Template for translation. Only for internal use



A.3 Rigid wall constructions with wall thickness of minimum 150 mm



A.3.1 Double sided penetration seal with insulated metallic pipes, Continuous Sustained (CS)


A.3.1.1

Services	Insulation	Classification		
Mild or stainless steel pipe, with minimum a	80 kg/m ³ density mineral wool insu	lation		
Maximum 40 mm diameter*	20 mm thick	EI 120 C/U		
Maximum 324 mm diameter*	30-80 mm thick	E 240, EI 180 C/U		
Copper or steel pipe with minimum 80 kg/m ³ density mineral wool insulation				
Maximum 54 mm diameter/1.2-14.2 mm wall	20 mm thick	E 240, EI 120 C/C		
ALUPEX pipe with minimum 80 kg/m ³ density mineral wool insulation				
Maximum 16 mm diameter*	20 mm thick	EI 240 C/C		
Maximum 75 mm diameter*	30 mm thick	EI 240 C/C		

*See below graphs for interpolation pipe sizes

Declaration of Performance SikaSeal-632 Fire Putty+ 30816702 2021.12 , ver. 1 1549





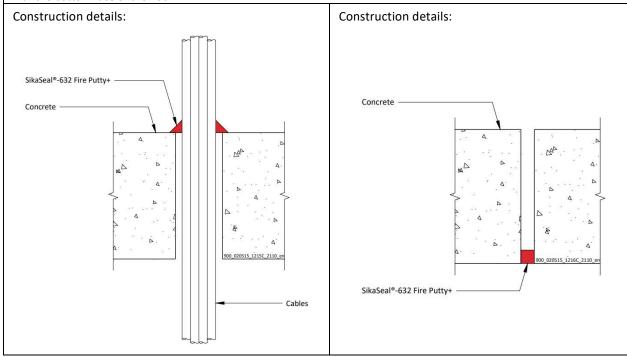
Template for translation. Only for internal use



A.4 Rigid floor constructions with floor thickness of minimum 150 mm

A.4.1 Single sided penetration seal with cables

Penetration Seal: Cables (single or bundled up to 50 mm Ø) penetrating through a rigid floor construction and fitted at any position within the aperture, sealed with a 15mm diameter cord of SikaSeal-632 Fire Putty+ on the top face of the floor. Maximum annular space 10 mm (A1) and minimum separation between penetration seals 30 mm (A2). When incorporating blank penetration seals, the aperture is sealed with 15mm wide by 15mm thick cord of SikaSeal-632 Fire Putty+, applied flush with the bottom face of the floor.



A.4.1.1

Services	Classification
None (blank)	E 120, El 30
Cables up to 21 mm diameter in tied bundles up to 50 mm diameter*	E 120, El 60
Cables up to 21 mm diameter*	EI 120
Cables 22-50 mm diameter*	E 120, El 90
Cables 51-80 mm diameter*	E 120, El 60
Single 'A1' type cable*	EI 240
Single 'C3' type cable*	EI 240
Single 'E' type cable*	EI 120
Single 'D1' type cable*	EI 120
Single 'D2' type cable*	EI 120
Single 'D3' type cable*	E 240, EI 60

* Cable specification from EN 1366-3 standard cable configuration


Declaration of Performance SikaSeal-632 Fire Putty+ 30816702 2021.12 , ver. 1 1549

54/73



A.4.2 Single sided penetration seal with cables

Penetration Seal: Cables (single or bundled up to 75 mm \emptyset) penetrating through a rigid floor construction and fitted at any position within the aperture, sealed with a 15mm diameter cord of SikaSeal-632 Fire Putty+ on the bottom face of the floor. Maximum annular space 10 mm (A1) and minimum separation between penetration seals 30 mm (A2). When incorporating blank penetration seals, the aperture is sealed with 15mm wide by 15mm thick cord of SikaSeal-632 Fire Putty+, applied flush with both faces of the floor.



A.4.2.1

Services	Seal size	Classification
None (blank)	15mm deep	EI 120
Cables up to 21 mm diameter in tied bundles up to 75mm diameter*	15 mm diameter	E 60, EI 45
Cables up to 21 mm diameter*	cord	E 120, El 60
Cables 22-80 mm diameter*		E 90, EI 45

* Cable specification from EN 1366-3 standard cable configuration

Declaration of Performance SikaSeal-632 Fire Putty+ Template for translation. Only for internal use

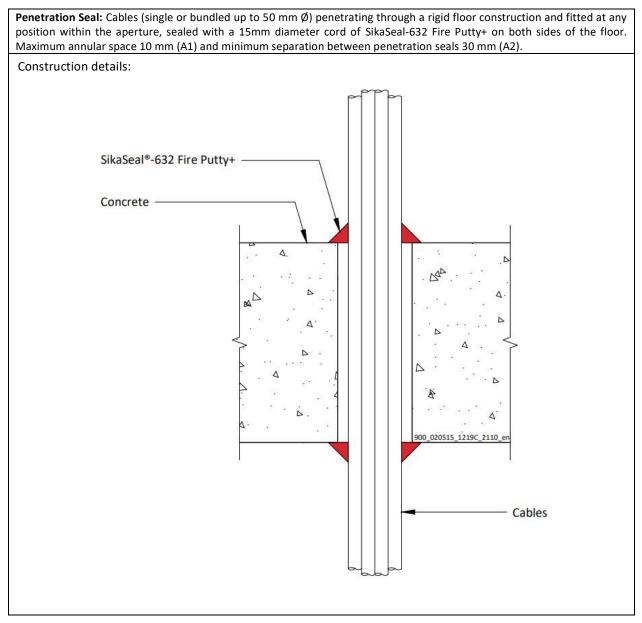


BUILDING TRUST

1549

30816702 2021.12 , ver. 1

A.4.3 Double sided penetration seal with cables



A.4.3.1

Services	Seal size	Classification
Cables up to 21 mm diameter in tied bundles up to 50 mm diameter*	15 mm diameter cord	EI 240

* Cable specification from EN 1366-3 standard cable configuration

Declaration of Performance SikaSeal-632 Fire Putty+ 30816702 2021.12 , ver. 1 1549 Template for translation. Only for internal use



A.4.4 Single sided penetration seal with metallic pipes

Penetration Seal: Metallic pipes penetrating through a rigid floor construction and fitted at any position within the aperture, sealed with a 15mm diameter cord of SikaSeal-632 Fire Putty+ on the bottom face of the floor. Maximum annular space 10 mm (A1) and minimum separation between penetration seals 30 mm (A2). Construction details: Concrete 4 N D ٨ AM D ٨ N Δ 00_020515_12200 2110 SikaSeal®-632 Fire Putty+ Pipe


A.4.4.1

Services	Insulation	Classification
Mild or stainless steel pipe		
4 mm diameter*	None needed	EI 120 C/U
5-30 mm diameter*	None needed	E 120, EI 45 C/U
Copper or steel pipe		
6 mm diameter*	None needed	E 120, EI 90 C/C
7-12 mm diameter*	None needed	E 120, EI 30 C/C

*See below graphs for interpolation pipe sizes

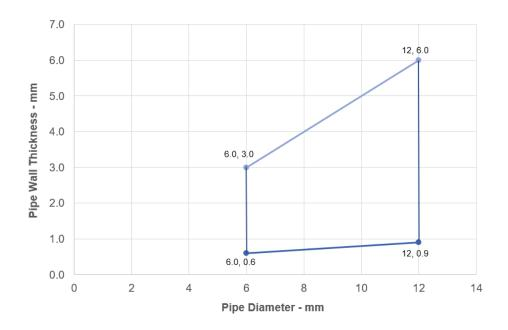
Declaration of Performance SikaSeal-632 Fire Putty+ 30816702 2021.12 , ver. 1 1549







Copper Pipes - E 120, El 30 C/C



Declaration of Performance SikaSeal-632 Fire Putty+ 30816702

30816702 2021.12 , ver. 1 1549 Template for translation. Only for internal use




BUILDING TRUST

58/73

A.4.5 Single sided penetration seal with metallic pipes

Penetration Seal: Metallic pipes penetrating through a rigid floor construction and fitted at any position within the aperture, sealed with a 15mm diameter cord of SikaSeal-632 Fire Putty+ on the top face of the floor. Maximum annular space 10 mm (A1) and minimum separation between penetration seals 30 mm (A2).



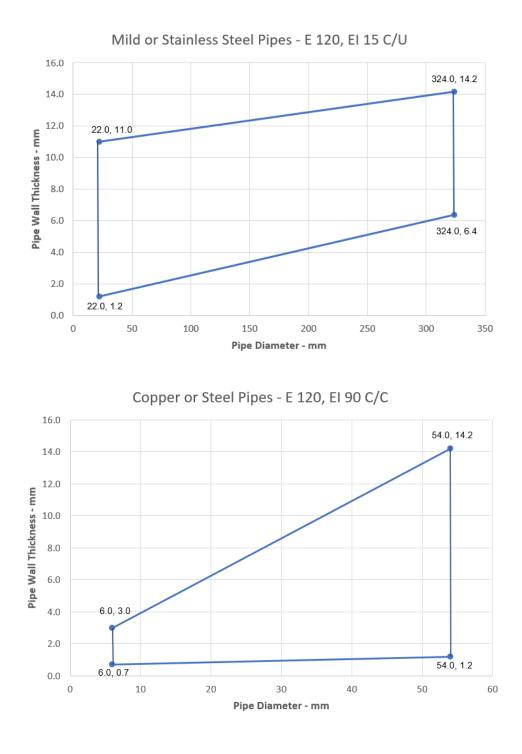
A.4.5.1

Services	Insulation	Classification
Mild or stainless steel pipe		
Maximum 22 mm diameter/1.2-11.0 mm wall*	None needed	EI 120 C/U
Maximum 324 mm diameter/6.35-14.2 mm wall*	None needed	E 240, EI 15 C/U
Copper or steel pipe		
6 mm diameter*	None needed	EI 120 C/C
7-10 mm diameter*	None needed	E 120, EI 90 C/C
Maximum 54 mm diameter/1.2-14.2 mm wall	None needed	E 120 C/C
ALUPEX pipe		
16-20 mm diameter*	None needed	EI 240 C/C
Maximum 75 mm diameter/4.6-14.2 mm wall	None needed	E 45, EI 30 C/C

*See below graphs for interpolation pipe sizes


Declaration of Performance SikaSeal-632 Fire Putty+ 30816702 2021.12 , ver. 1 1549





Template for translation. Only for internal use






Template for translation. Only for internal use



BUILDING TRUST

61/73

A.4.6 Double sided penetration seal with metallic pipes



A.4.6.1

Services	Insulation	Classification
Copper or steel pipe		
Maximum 10 mm diameter/0.7-14.2 mm wall	None needed	E 240, EI 180 C/C

Declaration of Performance SikaSeal-632 Fire Putty+ Template for translation. Only for internal use




62/73

1549

30816702 2021.12 , ver. 1

A.4.7 Single sided penetration seal with insulated metallic pipes, Local Interrupted (LI)

Penetration Seal: Metallic pipes insulated with minimum 80 kg/m³ density mineral wool insulation, Local Interrupted (LI), penetrating through a rigid floor construction, fitted at any position within the aperture, sealed with a 15 mm diameter cord of SikaSeal-632 Fire Putty+ on the top face of the floor. Maximum annular space 10 mm (A1) and minimum separation between penetration seals 30 mm (A2).



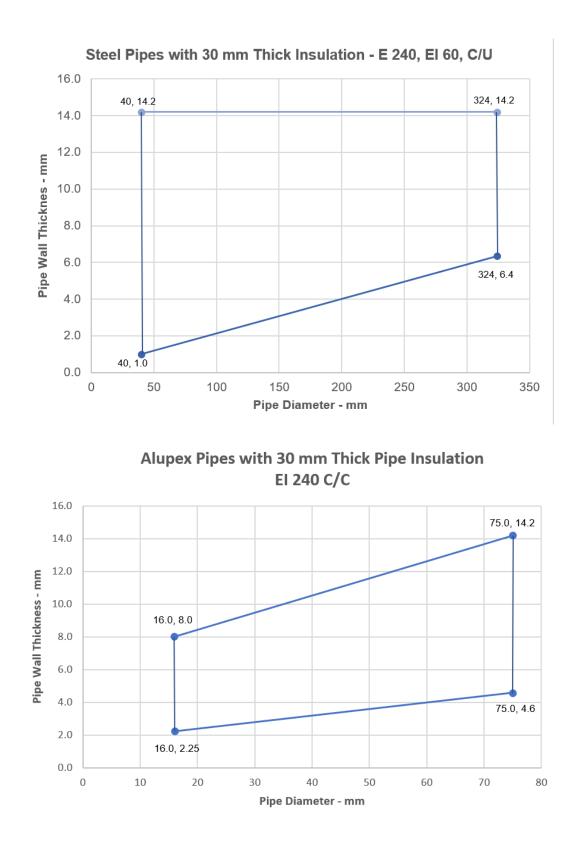
A.4.7.1 Single sided penetration seal with partially insulated metallic pipes

Services	Insulation	Classification
Mild or stainless steel pipe, with minimum 8	0 kg/m ³ density mineral wool insula	ation
Maximum 40 mm diameter*	Minimum 20 mm thick insulation, 500 mm long butted up to each face of the floor	EI 240 C/U
41-324 mm diameter*	Minimum 30 mm thick insulation, 500 mm long butted up to each face of the floor	E 240, EI 60 C/U
ALUPEX pipe with minimum 80 kg/m ³ density mineral wool insulation		
Maximum 16 mm diameter/2.25-8.0 mm wall*	Minimum 20 mm thick insulation, 500 mm long butted up to each face of the floor	EI 240 C/C
Maximum 75 mm diameter/4.6-14.2 mm wall*	Minimum 30 mm thick insulation, 500 mm long butted up to each face of the floor	EI 240 C/C

*See below graphs for interpolation pipe sizes

Declaration of Performance SikaSeal-632 Fire Putty+ 30816702 2021.12 , ver. 1 1549



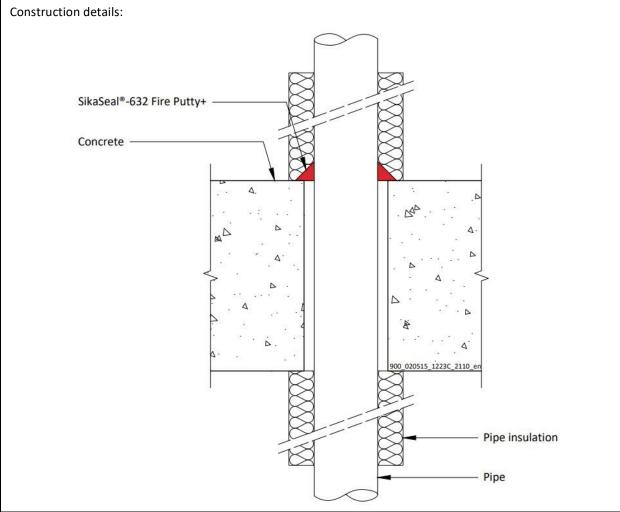


Template for translation. Only for internal use



A.4.8 Single sided penetration seal with insulated metallic pipes, Local Interrupted (LI)

Penetration Seal: Metallic pipes insulated with minimum 75 kg/m³ density glass or mineral wool insulation, Local Interrupted (LI), penetrating through a rigid floor construction, fitted at any position within the aperture, sealed with a 15 mm diameter cord of SikaSeal-632 Fire Putty+ on the top face of the floor. Maximum annular space 10 mm (A1) and minimum separation between penetration seals 30 mm (A2).




A.4.8.1

Services	Insulation	Classification
Copper or steel pipe with minimum 75 kg/n	n ³ density glass or mineral wool ins	ulation
Maximum 12 mm diameter/0.7-14.2 mm wall*	Minimum 20 mm thick insulation, 500 mm long butted up to each face of the floor	EI 240 C/C
Maximum 54 mm diameter/1.2-14.2 mm wall*		E 180, EI 120 C/C

*See below graphs for interpolation pipe sizes

Declaration of Performance SikaSeal-632 Fire Putty+ 30816702 2021.12 , ver. 1 1549





Template for translation. Only for internal use




BUILDING TRUST

66/73

1549

A.4.9 Single sided penetration seal with insulated metallic pipes, Continuous Sustained (CS)

Penetration Seal: Metallic pipes insulated with minimum 80 kg/m³ density mineral wool insulation, Continuous Sustained (CS), penetrating through a rigid floor construction, fitted at any position within the aperture, sealed with a 15mm diameter cord of SikaSeal-632 Fire Putty+ on the top face of the floor. Maximum annular space 10 mm (A1) and minimum separation between penetration seals 30 mm (A2).




A.4.9.1

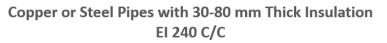
Services	Insulation	Classification
Mild or stainless steel pipe, with minimum 8	80 kg/m ³ density mineral wool insu	lation
Maximum 40 mm diameter/1.0-14.2 mm 20 mm thick E wall		EI 240 C/U
Maximum 324 mm diameter*	30-80mm thick	EI 240 C/U
Copper or steel pipe with minimum 80 kg/m ³ density mineral wool insulation		
Maximum 12 mm diameter/0.7-6.0 mm wall*	20 mm thick	EI 240 C/C
Maximum 54 mm diameter/1.2-14.2 mm wall*	30-80mm thick FI 240	
ALUPEX pipe with minimum 80 kg/m ³ density mineral wool insulation		
Maximum 16 mm diameter/2.25-8.0 mm wall*	20 mm thick	EI 240 C/C
Maximum 75 mm diameter/4.6-14.2 mm wall*	30-80mm thick	EI 240 C/C

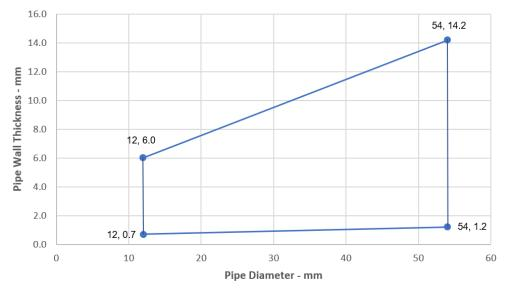
*See below graphs for interpolation pipe sizes

Declaration of Performance SikaSeal-632 Fire Putty+ 30816702 2021.12 , ver. 1 1549 Template for translation. Only for internal use










Template for translation. Only for internal use



BUILDING TRUST

68/73



Template for translation. Only for internal use




69/73

1549

A.4.10 Single sided penetration seal with insulated metallic pipes, Continuous Sustained (CS)

Penetration Seal: Metallic pipes insulated with minimum 75 kg/m³ density glass wool insulation, Continuous Sustained (CS), penetrating through a rigid floor construction, fitted at any position within the aperture, sealed with a 15mm diameter cord of SikaSeal-632 Fire Putty+ on the top face of the floor. Maximum annular space 10 mm (A1) and minimum separation between penetration seals 30 mm (A2).




A.4.10.1

Services	Insulation	Classification
Copper or steel pipe with minimum 75 kg/n	n ³ density glass wool insulation	
Maximum 12 mm diameter/0.7-6.0 mm wall*	20 mm thick	EI 240, EI 90 C/C
Maximum 54 mm diameter/1.2-14.2 mm wall*	20-40mm thick	EI 90 C/C
ALUPEX pipe with minimum 75 kg/m ³ densi	ty glass wool insulation	
Maximum 16 mm diameter/2.25-8.0 mm wall*	20 mm thick	EI 120 C/C
Maximum 75 mm diameter/4.6-14.2 mm wall*	20-50mm thick	EI 120 C/C

*See below graphs for interpolation pipe sizes

Declaration of Performance SikaSeal-632 Fire Putty+ 30816702 2021.12 , ver. 1 1549



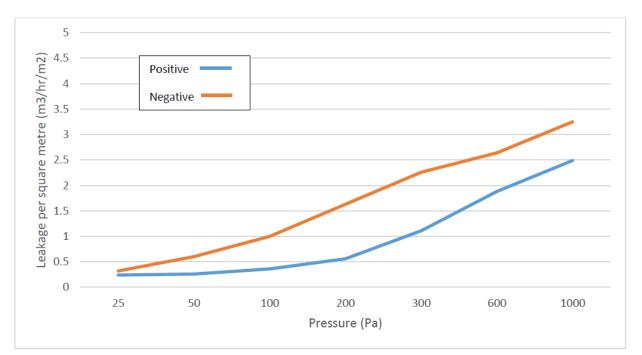


Template for translation. Only for internal use



ANNEX B – AIR PERMEABILITY – SIKASEAL-632 FIRE PUTTY+

Product tested	SikaSeal-632 Fire Putty	+ Cord around 48mm electr	ical cable in 58mm hole	
Su	Summary of testing procedure		Result	
	Pressure (Pa)	Leakage (m ³ /h)	Leakage (m ³ /m ² /h)	
	25	0.32	N/A	
	50	0.60	N/A	
Deculto un den no settino	100	1.00	N/A	
Results under negative	200	1.63	N/A	
chamber pressure	300	2.26	N/A	
	600	2.64	N/A	
	1000	3.25	N/A	
	25	0.24	N/A	
	50	0.26	N/A	
	100	0.36	N/A	
Results under positive chamber pressure	200	0.56	N/A	
	300	1.11	N/A	
	600	1.88	N/A	
	1000	2.49	N/A	



EAD 350454-00-1104:2017
Notified Body 2531
Fire Stopping and Sealing Product: Penetration Seals

http://dop.sika.com

Declaration of Performance SikaSeal-632 Fire Putty+ 30816702 2021.12 , ver. 1 1549 Template for translation. Only for internal use



CE MARK TO BE PLACED ON THE LABEL

CE

21

Sika Services AG, Zurich, Switzerland

30816702

For details see accompanying documents

EAD 350454-00-1104:2017

Notified Body 2531

Fire Stopping and Sealing Product: Penetration Seals

http://dop.sika.com

ECOLOGY, HEALTH AND SAFETY INFORMATION (REACH)

For information and advice on the safe handling, storage and disposal of chemical products, users shall refer to the most recent Safety Data Sheet (SDS) containing physical, ecological, toxicological and other safety related data.

LEGAL NOTE

The information, and, in particular, the recommendations relating to the application and end-use of Sika products, are given in good faith based on Sika's current knowledge and experience of the products when properly stored, handled and applied under normal conditions in accordance with Sikas recommendations. In practice, the differences in materials, substrates and actual site conditions are such that no warranty in respect of merchantability or of fitness for a particular purpose, nor any liability arising out of any legal relationship whatsoever, can be inferred either from this information, or from any written recommendations, or from any other advice offered. The user of the product must test the products suitability for the intended application and purpose. Sika reserves the right to change the properties of its products. The proprietary rights of third parties must be observed. All orders are accepted subject to our current terms of sale and delivery. Users must always refer to the most recent issue of the local Product Data Sheet for the product concerned, copies of which will be supplied on request.

Sika Services AG Tüffenwies 16-22 8064 Zürich Switzerland www.sika.com

Declaration of Performance

SikaSeal-632 Fire Putty+ 30816702 2021.12 , ver. 1 1549 Template for translation. Only for internal use

